
Time-Shifting Electricity Use on Dairy Farms

Jefferson Dew

Centre for Sustainability | University of Otago Supervisors: Janet Stephenson, Sara Walton, Michael Jack

The Problem – Lack of insight



Case Studies

Dave Pearce

- 2 Large Commercial Māori-owned dairy farm blocks ~4000 ha each in dairy
- Smaller lots within the blocks each milk 900-1200 cows per day
- Electricity Costs ~ \$100k p.a. for each lot (~5% of Costs)
- Land can't be sold kaitiakitanga underpins whole operation
- Farms use incentive programmes to reinforce Environmental, Social and Animal Welfare best practice.

Insight from Smart Meter Data

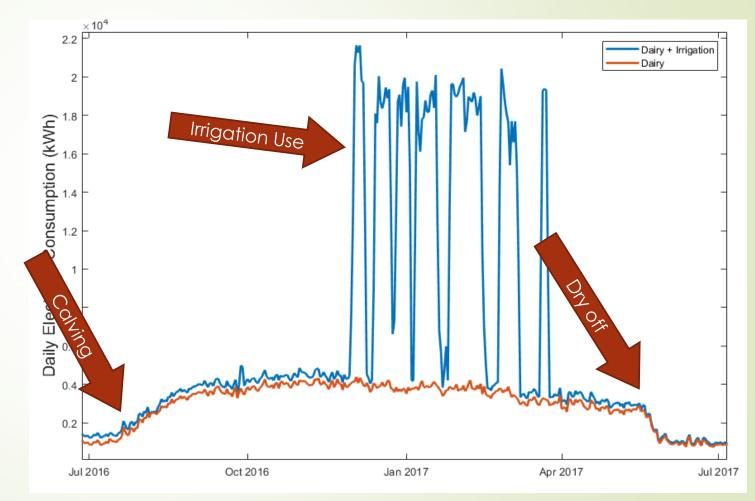
4 to 12 Readings per year Data Available every 30 mins



Seasonal Peaks

Summer peaks

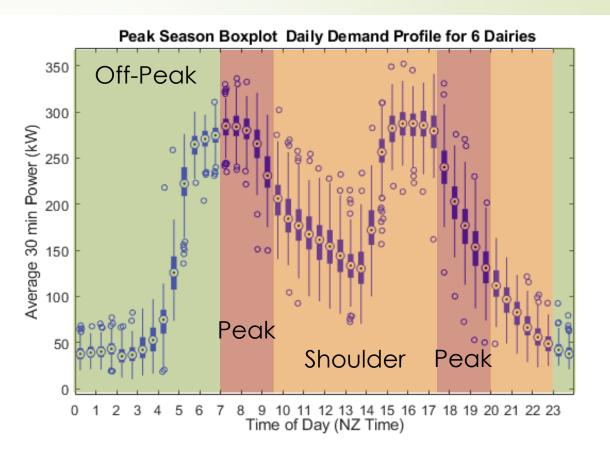
- Irrigation 1.5 times
 Dairy during use
- Sustained milking baseline consumption September – May
- Little opprtunity to shift demand seasonally

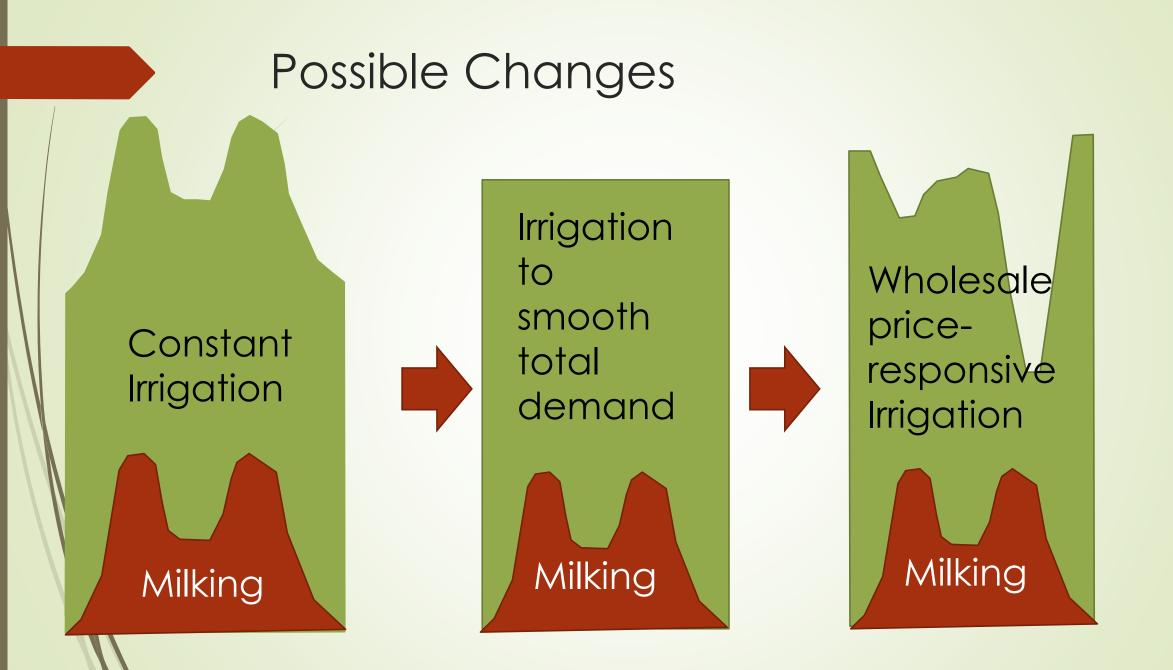


Daily Electricity Consumption (6 Milking Sheds + Irrigation)

Daily Peaks

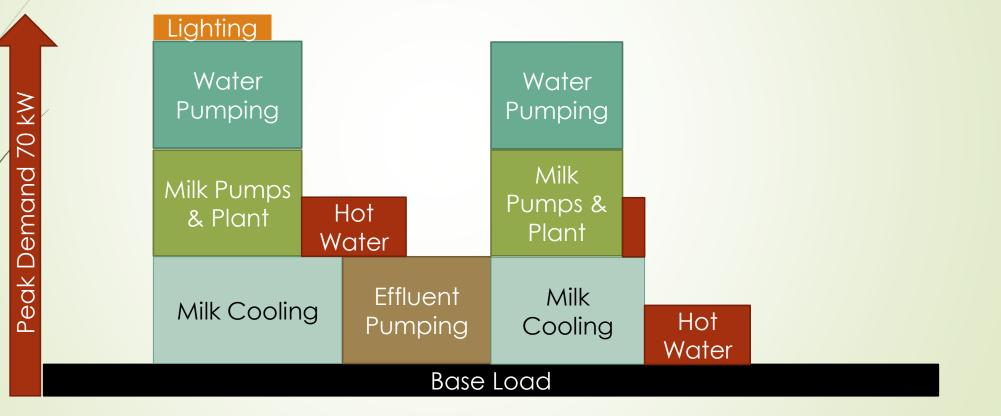
- Similar Patterns between farms
- Early AM Start but not finished milking by Residential Peak
- PM milking mostly finished by residential peak
- Large dip in consumption mid-day and overnight
- Opportunities to shift demand within the day







Milking Routines



Milking Shed Load Shifting Lighting Peak Demand 40 kW Milk Milk Pumps Pumps Hot Hot Water Water & Plant & Plant Pumping Water Water Pumping Effluent Milk Cooling Milk Cooling Pumping Base Load

Thanks, Any Questions